

## **Universal Information Distance** for Genetic Programming M. Gaudesi<sup>\*</sup>, <u>G. Squillero<sup>\*</sup></u>, <u>A. Tonda<sup>#</sup></u>

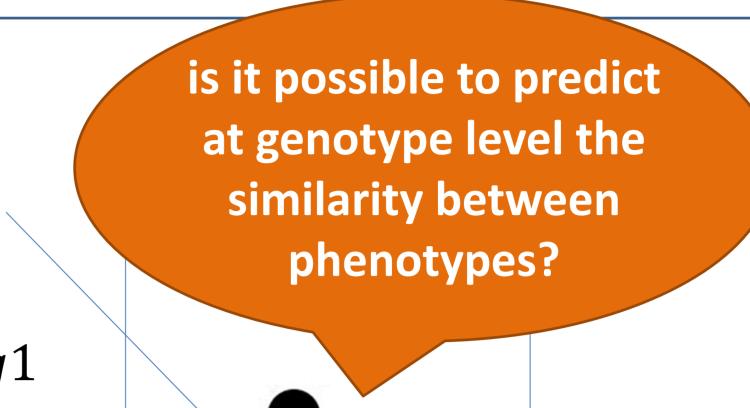
\* Politecnico di Torino, Italy - http:/www.cad.polito.it/ #INRA UMR 782, MALICES, France - http://www.iscpif.fr/

**GOAL:** propose a new distance metric for Genetic Programming, based on the normalized symmetric difference between the *information* contained in the genome.

## **Proposed Approach:**

Considering two individuals  $I_i$  and  $I_j$ , the UID is defined as:  $UID(I_i, I_j) = \frac{|S(I_i) \Delta S(I_j)|}{|S(I_i)| + |S(I_j)|}$ , where

- S(I) represents a set of symbols associated to the individual I
- $\Delta$  is the symmetric difference defined by the formula:  $A \Delta B = (A \cup B) (A \cap B)$
- |S| denotes the cardinality of set S



Four kinds of symbols are used to characterize a GP individual (see figure «Symbols Adopted»):

Node and	
position	

Symbols encode the content of a node and its absolute (x, y) position inside the GP tree, where x is the level of the node, and y its order inside the level;

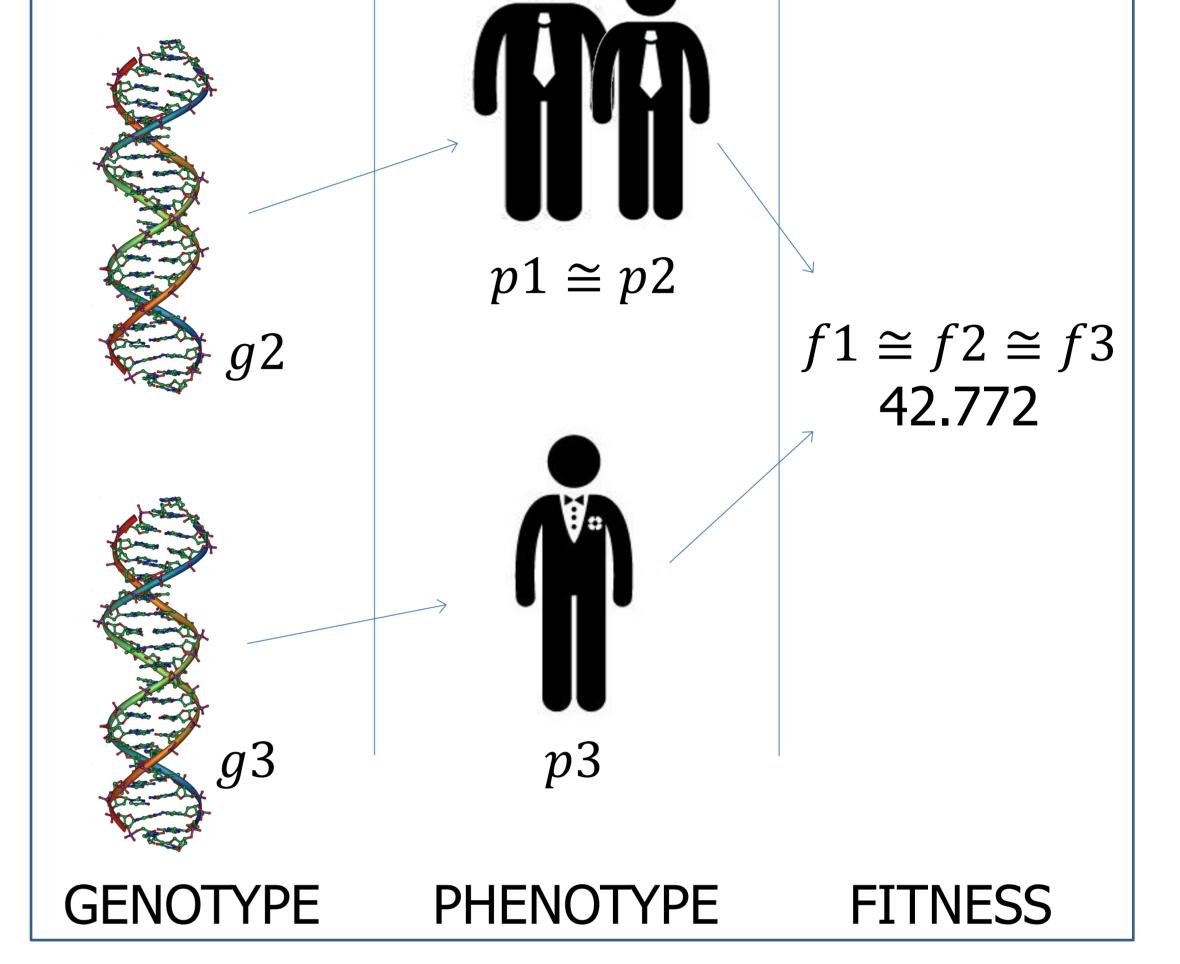
Node and child

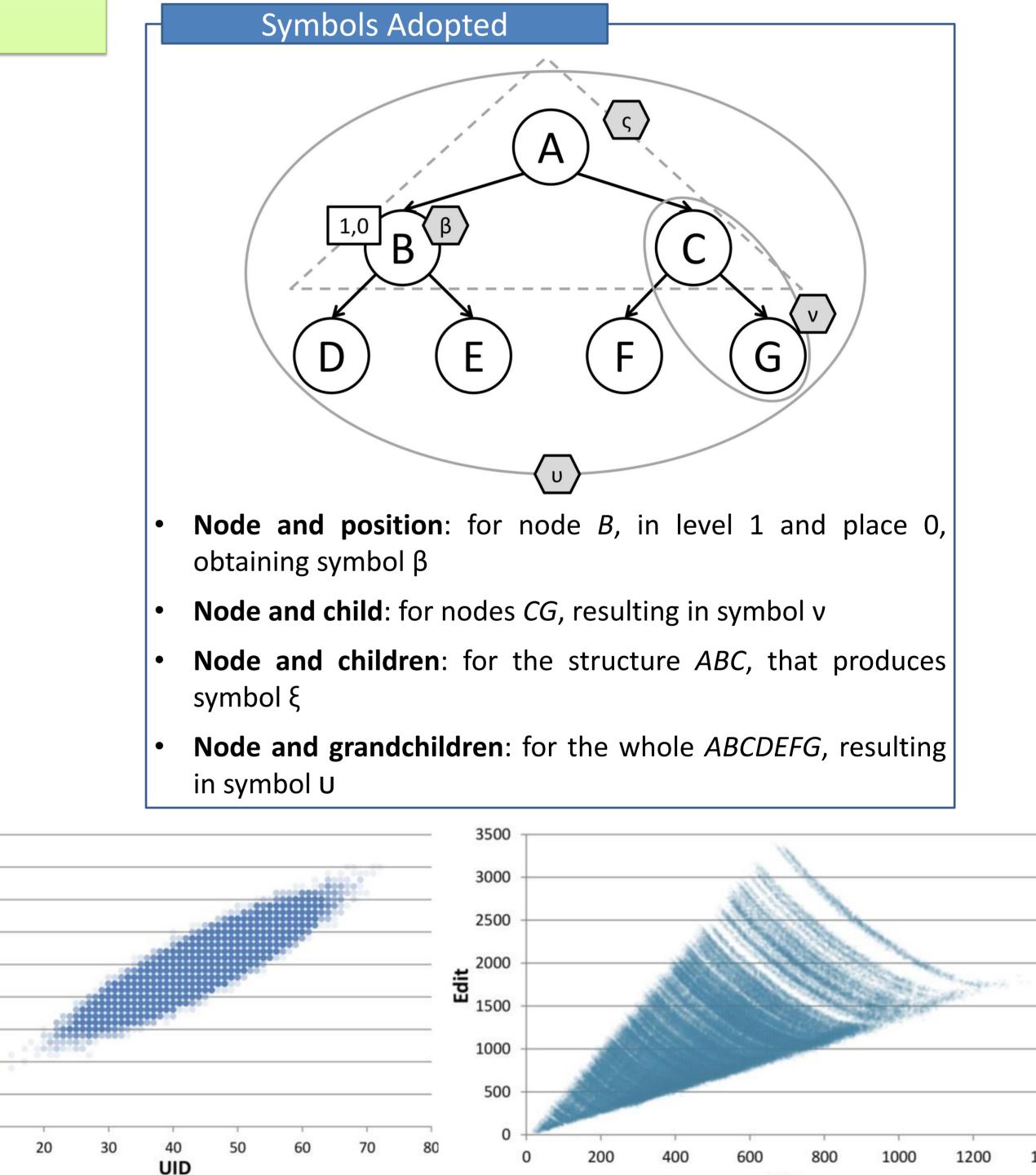
Symbols encode node A and one of its children B, whitout considering its relative position;

Node and children

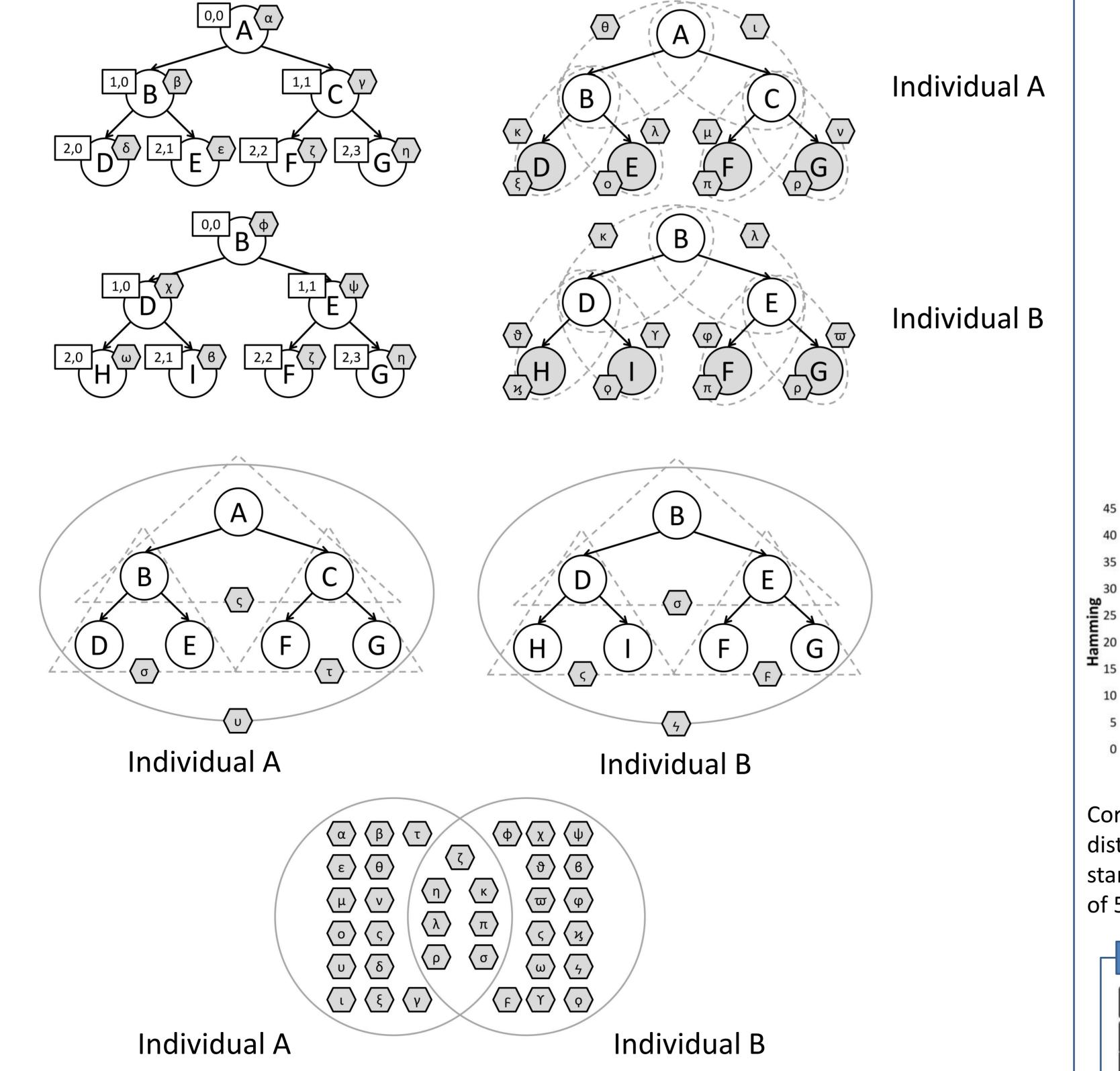
Symbols encode the content of node A and all its children, also taking into account their position with respect to the parent node;

Node and grandchildren Symbols encode the content of node A, all its children, and all its children's children, taking into account their position with respect to the parent node.





UID computed between GP individuals A and B



Symbols are computed and sotred in the symbol set of each individual, then a symmetric difference is performed between the two sets.

The cardinality of the resulting set is the UID.

In this case UID(A, B) = 28, since there are 28 symbols that are not shared between the two individuals.

Shared symbols reflect the similarities between the two individuals, namely the structure B D E and the terminal symbols F and G. Normalization is omitted.

Correlation between the proposed UID distance and Hamming distance in the standard OneMax problem (50 bits) – Sample of 500 random individuals

Correlation between the proposed UID distance and the Levenshtein distance in the Assembly OneMax problem (32 bitS) – Sample of 500 random individuals

UID

## **Experimental results**

radius	k = 1,000	k = 500	k = 100	k = 50	k = 10
0.10	43.72	58.73	84.28	86.33	25.61
0.15	77.02	63.41	56.77	62.99	40.79
0.20	75.78	39.02	11.30	11.80	10.24

In order to validate the proposed approach, the minimal GP engine *TinyGP* [Poli, Langdon] was modified to include the UID. The table reports the percentage of fitness improvements using fitness sharing; each experiments evolved 1000 individuals for 100 generations

To speed up calculations,  $m_i$  was simply set to the number of individuals within the given radius divided by a constant k

## Contacts:

40

35

30

10

giovanni.squillero@polito.it

alberto.tonda@grignon.inra.fr